HARTMANN&FORBES

NATURAL WALLCOVERING









NATURAL WALLCOVERING

WE SEE WALLS AS WINDOWS, TOO.

The presence of light and shade on a wall should always enhance your natural surroundings. Our collection of authentic grasscloth surface materials is created from rapidly-renewable fibers such as abaca, sisal, ramie and jute. Each textile is woven and finished by hand before being carefully backed and trimmed.

Here you'll find sanctuary, and inspiration wall-to-wall. From the warm, herbal tones of wine country to traditional Southern geometry, each design reflects a distinctly American personality. An all-embracing way to feel even more at home.

> GRASSCLOTH PAPER WEAVE SPECIALTY

BAJA

Resembling the majestic sandy coastlines in the summertime, the Baja Series radiates with a warm and inviting pale, sandy-patina unique to natural fibers such as mother of pearl, raffia and waterlily.



WL424-06 Coral Sands





1 1 1	算、胃	
	-	
HUNK		1 III
	- PL. P	
	HE	FRE

WL424-03 White Sands



WL424-12 Desert Sands



SEABOARD

Inspired by that fleeting moment when the sea mistcovered boardwalk mirrors the sunset, Seaboard reflects this elegantly subtle shimmer in unique designs using fibers of abaca and hand-stripped water lilies.





WL414-12 Landing







WL414-36 Pier




NEW

SAVANNAH

Equal parts earthy and elegant, Savannah is reminiscent of beautiful river reeds that grow in southern rivers. Handwoven of raffia with rich textural and tonal contrasts, the wallcovering features designs that evoke the tall, grass-like plants and their natural palette.



WL427-09 Talahi







WL428-09 Ogeechee



RIVERFRONT

Resembling reflective waters of a river winding through a city, the Riverfront series is highlighted by golden metallic threads interwoven within soft white and silver abaca.



WL415-03 Sail



WL415-36 Mooring



WL418-06 Shell

ISLAND COAST

Elemental marine hues wash over this classic handwoven raffia weave with clear lacquer finish for subtle sheen. A contemporary classic that invites the outdoors in.



WL418-33 Sea Mist



WL418-15 Pebble



WL418-42 Tortoise



Width: 36" (91.4cm) | Length: 8yds (7.3m)





WL417-15 Sea Foam



WL417-45 Beach

PENINSULA


Mineral browns and seafoam greens swirl and eddy in energetic motion over handwoven raffia with exposed micro knots. A pearlized glaze adds subtle glimmer to the weave and lends instant radiance to a space.



WL417-33 Sea Break



WL417-60 Haze



HARBOR

Sailboat-dotted inlets and ocean sunbeams inspired this eye-catching design. Hearty bac bac fiber is hand-stripped, handwoven, backed with colored paper, then washed with white or metallic pigments. This artisanal process creates a dimensional wallcovering of extraordinary character.



WL420-21 Nantucket



WL420-45 San Juan



WL420-42 Rockport



WL420-51 Catalina



BEACHFRONT

At once relaxed and refined, Beachfront captures its namesake coastal feel. Artisan-loomed of textural raffia, its hand-painted fibers reveal variable brushstrokes for a laidback look. The colorized warp combined with whitewashed weft fibers in an open weave creates a dimensional, sun-dappled appearance.



WL425-18 Bandon



WL425-32 Seaside



WL425-36 Newport

SANTA LUCIA


Windswept seas and rugged shorelines are nearly palpable in the weaves of the Santa Lucia series. Each pattern gracefully infuses visions of cleansing mists, wild bluffs and coastal skies into any interior.





WL366 Ventana







WL358 Sonoran



WL353 Ridgecrest



WL352 Mineral Springs

HIGH DESERT

The High Desert series combines the stark beauty of the back country with the tenderness of life that thrives there. Striated, textured and dramatic, each weave exudes the warmth and character that draws people to the desert.

and the second
A REAL OF A REAL
the second se
AND
and share the set of a state of the set of t
COMPANY NOT THE AND THE THE THE THE THE PART OF THE PART OF THE TAXES OF TAXES OF THE TAXES OF THE TAXES OF TAXES OF THE TAXES OF THE TAXES OF T

WL354 Sweetwater



WL359 Mojave



SUNDANCE

The Utah Canyonland is a revered place devoted to the exploration of art, nature and cultural heritage. Constructed from tightly-woven paper fiber, the Sundance color palette is a striking combination of variegated earth tones with gold metallic overlay.





WL405 Jordanelle



WL403-65 Wasatch Peak



WL408 Deer Valley

CASCADIA

An energetic metropolis is nestled between the volcanic peaks of the Cascade Range and the shimmering waters of the Puget Sound. Fresh and dynamic, these weaves embody the beauty of the Pacific Northwest.







WL310 Rainier



WL315 Pinehurst



WL314 Madrona

WL311 Queen Anne



WL313 Alki



WL316-84 Sandpoint



BIG SKY

The spectacular color display of Montana's open ranges is translated into this vigorous textural weave of jute and linen. Exposed knots and striated sagebrush colors contribute to a strong linear design.



WL419-21 Badlands



WL419-33 Bighorn



NORTH ESTATE

The hand-hewn weaves of the North Estate series provides walls with a cultivated and distinct patina reminiscent of fertile, sun-dappled valleys draped with vine-ripened fruit.



WL321 Blanc



WL323 Barrique

WL322 Chateau

WL326 Domaine



ACRE

High on a Montana plateau at the edge of a pond, sun-bleached grasses sway in the wind. Horses gather to sip the clear water. These designs draw upon the serenity of the breeze, grass and water.



WL409-15 Chaff



WL409-12 Oat




WL409-21 Hay









WL410-12 Icecap

TAHOE

Drawing inspiration from the golden tones that ignite the lip of Lake Tahoe's snow-lined shores, this series' blended weave of gold metallic threads into a woven paper backdrop encapsulates Tahoe's stunning late winter evenings.



WL410-21 Sundown



WL410-81 Starlight





Drawing inspiration from the dramatic terrain of the American Southwest, Canyon's combination of geometric forms conjures its towering mesas and expansive plains. Canyon is designed to coordinate with our Museum of Indian Arts + Culture collection.



WL429-12 Redrock



WL429-36 Keystone





WL426-03 Glacier

ALEUTIAN

Aleutian's soft, suede-like texture reveals one-of-a-kind tonal variations that enrich this exotic, artisan-crafted wallcovering. Painstakingly hand-placed sano panels in an organic palette create a quiet composition.




WL426-30 Verglass



WL426-12 Alpenglow



WL426-15 Moraine





DISTRICT


The unmistakable history of our nation's capital is reflected in the District series' warm colors and clean lines, which honor the past while celebrating today's contemporary design ideals.





WL304 Georgetown

WL302 Dupont



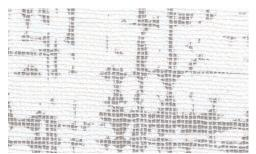


WL305 Bethesda





This refined wallcovering conveys the energy of urban construction. An abstract grid design is enlarged, rotary printed, then a thin layer of linen delicately hand applied to soften the effect. The result is a seamless backdrop that adds an element of the unexpected. Natural Wallcovering Specialty



WL422-15 Boulevard



WL422-09 Walkway



WL422-60 Skyway



WL422-84 Rooftop

CATHEDRAL

Resembling the glossy bark of rain-soaked aspens in the Cathedral region of the Colorado mountains, this innovative design is created with hand-sliced cork skillfully placed on metallic backing paper, then printed with a design inspired by winter woodlands. This meticulous process results in a lasting impression.



WL423-03 White Gold



WL423-39 Bronze



WL423-09 Gilded



WL423-18 Copper





ALPINE

Hand-stripped cork reminiscent of snowcapped summits, rich pine forests and glacial meadows brings home the seldom-experienced richness of a soft-to-the-touch wilderness.






WL375 Bristlecone



WL376 Pine



WL374 Aspen



WL378 Spruce



WL381 Lincoln Park



WL382 Bucktown

LAKE SHORE

The radiant finish of the Lake Shore series is reminiscent of skyscrapers rising up from Lake Michigan in downtown Chicago. Hand-peeled cork is backed with metallic paper and hand blocked with a metallic finish.



WL383 Edgewater





NORTHSANDS


The Northsands series features a neutral palette of vertical mica sand stripes against the subtle shimmer of a metallic backdrop. Northsands can be installed railroaded to create a horizontal stripe.



WL412-36 Sterling



WL412-03 Pearlescent



COASTLINE

Reflecting the dramatic rise and fall of the ocean tide, the Coastline series presents an oversized, herringbone-inspired mica sand pattern complemented by a dramatic metallic backdrop.



WL413-03 Clouded



WL413-84 Eclipse