# HARTMANN & FOR BES

TAILORED TO-SIZE GOLOURWEAVE

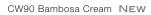


# TAILORED-TO-SIZE

### AN ART-INFUSED PORTFOLIO OF WEAVES

A palette of designs woven of the inside peel of sustainably-grown bamboo. Custom-painted or stained-to-order by local artisans in modern and traditional matchstick patterns. Available in standard or custom colors.







GILAS

Rough-hewn bamboo splits in their natural state are artfully hand cross-threaded with a Mughal motif in creamy threads, creating a well-traveled aesthetic. This boldly textural design not only celebrates but elevates the imperfect beauty of natural materials.



Price Group (PG): 4 | Max Width: 94" Available Styles: Top Treatment

Shown: CW90 Gilas - Bambosa Cream, Chik Valance with Edge Binding



A handcrafted double warp updates this traditional weave to a clean contemporary aesthetic. Woven with sustainably sourced bamboo, this design makes a crisp architectural statement.





CW70d Frost



CW71d Sand Dune

CW72d Stone





CW73d Zion NEW

CW74d Sierra NEW

Price Group: 2 | Max Width: 120" Available Styles: Roman, Top Treatment

Shown: CW74d Modern - Sierra, Old Style Roman with Edge Binding

## MODERN





CW00d Natural NEW



CW09d Sand Dollar



CW36d Park Avenue



CW75d Citron NEW

#### PAINTS

		9	
1			
		2	
	The second se	R	Ar
1		P	
8		(All and a second se	
			bea
the second second			
and the second se			
CW70 Frost	PG2		STAINS
			1
			2
Q	-	10 A	1
- Aller	-	2	
and the second			
and the second second	-	19	
		14	+
3		. 10	
a forman			1
1		10	1
		2	-
CW29 Quartz	PG2	CW09 Sand Dollar	PG2 CW00 Natural NE
8			
1		1	*
		1	
8		81	
			1
		1	
	and the second division of the second divisio		
		-	
	of some state of the local division of the l		
CW71 Sand Dune	PG2	CW72 Stone	PG2 CW45 Bolivian Map
1			
1			and the second se
1		1	
1		1	The second designed and the se
	and the second second		
1			
1		1	
		1	
		1	
			and the second
CW36 Park Avenue	PG2	CW73 Zion NEW	PG2 CW47 Brazilian Tea
CW36 Park Avenue	PG2	CW73 Zion NEW	PG2 CW47 Brazilian Tea
CW36 Park Avenue	PG2	CW73 Zion NEW	PG2 CW47 Brazilian Tea
CW36 Park Avenue	PG2	CW73 Zion NEW	PG2 CW47 Brazilian Tea
CW36 Park Avenue	PG2	CW73 Zion NEW	PG2 CW47 Brazilian Tea
CW36 Park Avenue	PG2	CW73 Zion NEW	PG2 CW47 Brazilian Tea
CW36 Park Avenue	PG2	CW73 Zion NEW	PG2 CW47 Brazilian Tea
CW36 Park Avenue	PG2	CW73 Zion NEW	PG2 CW47 Brazilian Tea
CW36 Park Avenue	PG2	CW73 Zion NEW	PG2 CW47 Brazilian Tea

CW74 Sierra NEW

PG2 CW75 Citron NEW

Contraction of the state	Personal Stationers of Stationers
the second s	1
and the second second second	
	5
	former and the second s
the local division in which the real division in which the real division is not the real division of the real division in the real dintervance in the real dintervance in the real division in the rea	8
	and the second design of the s
A CONTRACTOR OF THE OWNER	And the second se
No. of Concession, Name of Street, or other	1 martine and the second se
	Part and a second secon
the second day of the second d	A REAL PROPERTY AND ADDRESS OF TAXABLE PARTY.


PG2


	A CONTRACTOR FOR THE CONTRACTOR OF THE CONTRACTO
	and the memory of the second
	The second
	and the part of the second
	The second s
10.0	
	a second s

5 Bolivian Maple

CW46 Peruvian Walnut

PG1






# CLASSIC

An interior design classic, bamboo shades gently filter sunlight with low-key natural beauty. This design features slender-grained bamboo reeds in painted tones.

#### AINS



PG2

PG1

## CUSTOM COLOURS

Custom painted to order in modern and traditional matchstick patterns to match a room's colors, furnishings or cabinetry.

Shown: Modern Colourweave in Grassweave Essence color match