





# J. RANDALL POWERS

"THIS COLLECTION IS ABOUT THE CONFIDENCE OF A STRUCTURED PATTERN, TAILORED AND REFINED, BUT OF A SCALE THAT IS PLAYFUL AND INVIGORATING"

Fre

Celebrated for his classic, yet cosmopolitan style, the J. Randall Powers Collection reveals the artisanal quality of Hartmann&Forbes' handwoven textiles combined with Powers' penchant for tailored patterns with a playful twist.

#### WALLCOVERING - NEW

### MORGAN

J. Randall Powers drew inspiration for this series from his collection of Native American baskets. Marked by a refined zigzag pattern that's gravure-printed in three natural tones on a jute-paper ground, the wallcovering delivers visual dimension and a touch of playful flair.



WLJP27-09 Cognac





WLJP27-12 Taupe

WLJP27-33 Slate



#### GRASSWEAVE [WTS] - NEW

### WINDSOR

Corded French textiles inspired this transitional series by J. Randall Powers. Windsor's tightly woven ramie ground is detailed with yarns that are individually twisted by hand into pencil lines. Their two-tone palette and horizontal relief offer a fresh take on a traditional striped design.



LEJP26-09 Cognac



LEJP26-15 Taupe



LEJP26-33 Slate

Window Price Group: 5 | Max Width: 100" Available Styles: Roman, Top Treatment

Wall Width: 36" (91.4cm) | Length: 12yds (10.9m)

Shown: WLJP27-12 Morgan - Taupe, Wallcovering







# CHRISTOPHER CHECK

A crisp windowpane pattern defines the Christopher Check Collection. Handwoven windowcovering of ramie, and gravure-printed wallcovering on a ground of natural sisal, are framed in bold hues, imparting a graphic punch that enlivens the rigorous geometry. Sophisticated yet friendly, it suits formal and informal spaces alike.

#### GRASSWEAVE [WTS]









LEJP21-18 Taupe

#### WALLCOVERING



WLJP24-72 Brick



WLJP24-33 Slate



WLJP24-18 Taupe

**Window** Price Group: 5 | Max Width: 180" Available Styles: Roman, Top Treatment

**Wall** Width: 36" (91.4cm) | Length: 12yds (10.9m)

Shown: LEJP21-72 Christopher Check – Brick, Old Style Roman WLJP24-72 Christopher Check – Brick, Wallcovering



GRASSWEAVE [WTS]

### BALDWIN STRIPE

An open weave of yarns and dyed ramie form a relaxed rectangular motif. Its intricate warp and weft lending depth and detail to the interior geometry. Artfully accented with bands of color in a subdued, subtle palette of mist and cream, the vertical stripes add layers of tonal beauty to the gauzy ground.



LEJP23-36 Mist



LEJP23-06 Cream



Window Price Group: 5 | Max Width: 120" Available Styles: Roman, Top Treatment



#### GRASSWEAVE [WTS]

### APSLEY CHECK

Clean-lined and classic, Apsley Check is defined by small, even squares that recall the timeless Shepherd's check. Woven of refined ramie, this weave evokes the textural, lightweight hand of linen and pairs beautifully with the geometric Christopher Check series.



LEJP20-03 White




LEJP20-33 Slate



LEJP20-18 Taup



LEJP20-72 Brick



# JG PLAID


A fresh take on traditional plaid, strong crisscrossing pencil stripes in an irregular sequence form an intriguing dimensional look. A woodland palette of moss and linen play relaxed counterpoint to the structured sensibility.

Woven-to-Size windowcovering is intricately handloomed of refined ramie, while handcrafted wallcovering is gravure printed atop handwoven sisal.

#### GRASSWEAVE [WTS]




LEJP22-12 Moss on Linen



LEJP22-78 Linen on Moss

#### WALLCOVERING



WLJP25-78 Linen on Moss



Wall Width: 36" (91.4cm) | Length: 12yds (10.9m)

Shown: LEJP22-12 JG Plaid – Moss on Linen, Old Style Roman WLJP25-78 JG Plaid – Linen on Moss, Wallcovering

