



NATURAL
WINDOWCOVERINGS,
WALLCOVERINGS
& TEXTILES
HANDCRAFTED
FOR THE TRADE
IN EDITIONS OF ONE

EVERY SOUL ON EARTH DESERVES A PLACE OF REFUGE—

TO REST, AND BE RESTORED, IN BODY, MIND, AND SPIRIT.

IN THIS LIGHT, WE SEEK TO OFFER A SPACE OF PERFECT PEACE,
SURROUNDED BY THE CALM, SOOTHING PRESENCE FOUND IN NATURE.

HERE, THE LIGHT IS ALIVE. SHADOWS ARE WARM AND FRIENDLY.

EVEN SITTING WITH YOUR EYES CLOSED, YOU FEEL ILLUMINATED.

THIS IS THE SANCTUARY ONLY THE NATURAL WORLD CAN GIVE.

A GIFT WE WEAVE BY HAND, AND SHARE WITH YOU, WITH LOVE.

LET THERE BE LIGHT, AND SHADE. AND SANCTUARY, BY NATURE.



YOURS IN NATURE,



MICHAEL JONES, FOUNDER

CONTENTS

H&F DIFFERENCE

















18

DESIGNER COLLECTIONS

AMY MEIER

MAX HUMPHREY

J RANDALL POWERS

MICHAEL S SMITH

62

STUDIO CONCEPTS

TWEED

GROOVE

TATTERSALL

CABLE

HAVANA

MELANGE

PIMA

TATAMI

78

WOVEN-TO-SIZE COLLECTIONS

GRASSWEAVE

GRASSWEAVE ESSENCE

GRASSWEAVE ORIGINS™

PAPYRUSWEAVE®

160

TAILORED-TO-SIZE COLLECTIONS

GRASSWEAVE

PAPYRUSWEAVE

COLOURWEAVE®

190

SOFT NATURAL FABRIC COLLECTION

EARTHEWEAVE®

210

PERFORMANCE FABRIC COLLECTIONS

ECOWEAVE®

PRIVACY

SOLARSCREEN

224

NATURAL WALLCOVERING COLLECTIONS

GRASSCLOTH

PAPER WEAVE

SPECIALTY

252

MORE

BY-THE-YARD TEXTILES

COLLECTION INDEX

LIVING GREEN

A JOURNEY TO A SUSTAINABLE WAY OF DOING BUSINESS

We are intricately intertwined with our natural world. This connection generates a deep appreciation for the planet and a greater sense that we need to participate in the preservation of its treasures for future generations. We continually seek ways to minimize our impact throughout our harvesting, weaving and finishing processes, as well as drive change within our industry.











NATURAL FIBERS

SUSTAINABLE MATERIALS OF NOBLE CHARACTER ARE THE BASIS OF OUR ARTISTIC MEDIUM

We begin the process of creating luxury woven products by choosing only the finest sustainable fibers, each rapidly-renewable and grown in well-managed ecosystems. Every strand is hand selected for subtle variations of color and texture.

HANDWOVEN ARTISTRY

UTILIZING THE LOOM AS OUR TOOL, WE FOLLOW TECHNIQUES REFINED OVER GENERATIONS

Our weave masters blend hand-prepared natural fibers using a complex rhythm of warps and wefts. Doing this work completely by hand, rather than machine, affords us more creative freedom to push the boundaries of weave structure and design.





DESIGN BREADTH

A TIMELESS PALETTE OF EARTHY COLOR AND TEXTURAL NUANCE

We offer the industry's largest collection of natural, handwoven designs for your window and a unique assortment of natural handcrafted wallcoverings.

Our broad range of designs presents an honest reinterpretation of nature's raw beauty. A passion for handweaving, design exploration and a lifelong love of nature continues to fuel the evolution of our collections.

WINDOW & WALL

THE INGENUITY OF THE HAND RAISES A CRAFT TO FINE ART

With uncompromising, hand-worked detail, every piece we produce is finished to custom specifications by master craftspeople using the highest-quality components. Our boutique approach enables a level of customization and workmanship unique in today's marketplace.













H&F STUDIO

Drawing on the richness of tradition to design for a better tomorrow, our offering has evolved organically over many years to represent the largest and most diverse collection of its kind.



AMY MEIER



MAX HUMPHREY



J. RANDALL POWERS



MICHAEL S. SMITH

COLLABORATIONS

We love to work hand-in-hand with the design industry's top talent to realize each one's unique vision. This broadens our experience — as well as our product offering and brings you the finest collection of natural window and wallcoverings.

BRINGING UNIQUE BACKGROUNDS, FRESH PERSPECTIVE AND INSPIRATION TO WEAVE DESIGN

One all-embracing aesthetic unites everything we do at Hartmann&Forbes. Whether creating our own collections, or one-of-a-kind collaborations with designers, we aim to offer the most diverse, sustainable, and soul-satisfying selection of designs you can imagine.





AMY MEIER

"IT WAS MY INTENTION FOR THESE WEAVES TO WORK AND PLAY OFF EACH OTHER, CREATING A FAR RICHER COMPOSITION"



Renowned for an aesthetic that seamlessly blends tradition and innovation, Meier's collection deftly fuses inspiration from Japanese design, the Bauhaus School, and traditional Korean cloth, using the naturally beautiful Hartmann&Forbes handwoven textiles to express the organic yet highly structured design.



STIPPLE

Informed by the crisp geometry of the Bauhaus, while capturing the quiet restraint of Japanese design, Stipple is distinguished by its soothing subtlety. Against a ground of refined ramie, a series of small, woven squares produce intriguing nuances in texture and dimension, its neutral palette lending it tonal beauty.



LEAM36-03 Alabaster



LEAM36-09 Haze



LEAM36-06 Opaline



LEAM36-42 Chestnut

Window Price Group: 5 | Max Width: 100" Available Styles: Roman, Top Treatment Amy Meier Collection


Amy Meier Collection



GRASSWEAVE [WTS]

JOINERY

Paying homage to Bauhaus textile designer Anni Albers, this weave balances the structure of industry with a natural, organic sensibility. Rectangles and squares jacquard-handloomed of textural ramie and multicolored warp fibers form a complex geometry that conjures images of newsprint on a page.



LEAM34-09 Newsprint



GRASSWEAVE [WTS]

FRAMEWORK

The large repeating windowpane motif is inspired by the chogak bo or patchwork style of Korean Bojagi. Masterfully jacquard-handloomed of banana fiber, the textural geometry brings dimension and differing opacities to the quiet, monochromatic composition.



LEAM37-03 Alabaster





LEAM33-66 Tortoise


STITCH

Stitch balances the linear architecture of the Bauhaus with the soft, natural appeal of Japanese designs. Multicolored abaca is freely hand-placed through an orderly framework of jacquard-handloomed ramie, creating a compelling play of tension and texture and a subtle sense of movement. GRASSWEAVE [WTS]



Inspired by the lustrous look of natural horsehair, Fret features an earthy, variegated palette of banana fiber handwoven with black warp thread.

The understated design, with its refined texture and iridescent beauty, feels both timeless and current.





Shown: LEAM33-66 Stitch - Tortoise, Old Style Roman





LEAM31-03 Strie Chalk


GOSSAMER

Bojagi, a traditional Korean silk patchwork that becomes more beautiful and translucent with age, served as the inspiration for this tonal series.

Alternating tight and loose weaves, rendered in ramie and warp threads, produce a beautifully irregular striped pattern, and its natural drape and rich texture highlights Gossamer's handwoven quality and the Japanese aesthetic of wabi-sabi.



LEAM32-03 Hatch Chalk



Window Price Group: 5 | Max Width: 180" Available Styles: Roman, Top Treatment





DAPPLE

True to its namesake, Dapple evokes the dreamy look of sunlight peeking through leaves on a tree.

The gauzy ground of handwoven ramie plays host to a freeform grid of ramie slubs. The raised, textural design softly filters the light and lends relaxed refinement to an interior.



LEAM30-03 Parchment

Window Price Group: 5 | Max Width: 180" Available Styles: Roman, Top Treatment





MAX HUMPHREY

"FOR ME, DESIGN IS NOSTALGIA.
I'M INSPIRED BY THINGS FROM MY
NEW ENGLAND CHILDHOOD"



Recognized as a design change-maker and known for his trademark lived-in layered look, Humphrey's collection celebrates modern Americana with a nod to nostalgia and a fresh take on classic prints and patterns — gingham, quilt, and cable knit — rendered in Hartmann&Forbes' handwoven natural textiles.





GINGHAM

Humphrey reimagines this traditional gingham check as a versatile neutral. Its simple, medium-scale motif is loomed of natural ramie fibers, creating subtle variations in each square that soften the geometric grid and highlight its handcrafted quality. The weft fibers are dyed to match the warp, infusing the two-tone pattern with graphic impact and visual dimension.







LEMH500-87 Black

Window Price Group: 5 | Max Width: 180" Available Styles: Roman, Top Treatment




GRAIN SACK

Inspired by vintage grain sacks, this series elevates the humble carryall to a nostalgic, handcrafted design. The sturdy ramie weave is accented with slender stripes of red, white or blue against a denim or natural ground, evoking a quintessential Americana mood in a fresh format.



EMH502-06 Natural




LEMH502-57 Denim



Window Price Group: 5 | Max Width: 180" Available Styles: Roman, Roller, Top Treatment







LEMH501-84 Charcoal

CROSS

An age-old symbol in nature and iconography, the venerable cross is reinterpreted in jacquard-handloomed ramie. The crosses, formed of an intricate check pattern, float in a textural landscape delineated by horizontal lines, its tonal black-and-white palette producing a primitive, understated design.

Max Humphrey Collection



GRASSWEAVE [WTS]

QUILT

A modern take on traditional quilts, this series nods to the nostalgia of handmade crafts with its classic chain motif. The geometric pattern and two tonal colors provide a contemporary twist, while jacquard-handloomed ramie creates subtle variations in the weave for rich texture and visual dimension.



LEMH504-18 Faded Khaki



LEMH504-57 Indigo


GRASSWEAVE [WTS]

CABLEKNIT

Reminiscent of iconic New England sweaters, this series is distinguished by its rich dimension rendered on a jacquard hand loom. A dense weave of refined ramie features alternating cable ribs framed in columns. They twist down planes of fabric, imparting visual depth and subtly raised texture in a design at once classic and contemporary.



LEMH503-57 Heathered Blue



LEMH503-15 Heathered Gray









J. RANDALL POWERS

"THIS COLLECTION IS ABOUT THE CONFIDENCE OF A STRUCTURED PATTERN, TAILORED AND REFINED, BUT OF A SCALE THAT IS PLAYFUL AND INVIGORATING"

Pre

Celebrated for his classic, yet cosmopolitan style, the J. Randall Powers Collection reveals the artisanal quality of Hartmann&Forbes' handwoven textiles combined with Powers' penchant for tailored patterns with a playful twist.





CHRISTOPHER CHECK

A crisp windowpane pattern defines the Christopher Check Collection. Handwoven windowcovering of ramie, and gravure-printed wallcovering on a ground of natural sisal, are framed in bold hues, imparting a graphic punch that enlivens the rigorous geometry. Sophisticated yet friendly, it suits formal and informal spaces alike.

GRASSWEAVE [WTS]







WALLCOVERING







WLJP24-72 Brick

WLJP24-33 Slate

WLJP24-18 Taupe

Window Price Group: 5 | Max Width: 180" Available Styles: Roman, Top Treatment

Wall Width: 36" (91.4cm) | Length: 12yds (10.9m)

Shown: LEJP21-72 Christopher Check – Brick, Old Style Roman WLJP24-72 Christopher Check – Brick, Wallcovering



BALDWIN STRIPE


An open weave of yarns and dyed ramie form a relaxed rectangular motif. Its intricate warp and weft lending depth and detail to the interior geometry. Artfully accented with bands of color in a subdued, subtle palette of mist and cream, the vertical stripes add layers of tonal beauty to the gauzy ground.



LEJP23-36 Mist



LEJP23-06 Cream



Window Price Group: 5 | Max Width: 120" Available Styles: Roman, Top Treatment



APSLEY CHECK

Clean-lined and classic, Apsley Check is defined by small, even squares that recall the timeless Shepherd's check. Woven of refined ramie, this weave evokes the textural, lightweight hand of linen and pairs beautifully with the geometric Christopher Check series.



LEJP20-03 White




LEJP20-33 Slate



LEJP20-18 Taup



LEJP20-72 Brick



JG PLAID

A fresh take on traditional plaid, strong crisscrossing pencil stripes in an irregular sequence form an intriguing dimensional look. A woodland palette of moss and linen play relaxed counterpoint to the structured sensibility.

Woven-to-Size windowcovering is intricately handloomed of refined ramie, while handcrafted wallcovering is gravure printed atop handwoven sisal.

GRASSWEAVE [WTS]




LEJP22-12 Moss on Linen



LEJP22-78 Linen on Moss

WALLCOVERING



WLJP25-78 Linen on Moss



Wall Width: 36" (91.4cm) | Length: 12yds (10.9m)

Shown: LEJP22-12 JG Plaid – Moss on Linen, Old Style Roman WLJP25-78 JG Plaid – Linen on Moss, Wallcovering







MICHAELS. SMITH

"THIS COLLECTION IS ABOUT REIMAGINING THE PAST TO CREATE SOMETHING ACCESSIBLE FOR BEAUTIFUL INTERIORS"

Known for his signature blend of European Classism and American Modernism, Smith's collection exudes a well-travelled, comfortable sensibility. The blending of historically referenced patterns in bold, simple colors, combined with the textural detailing expected from Hartmann&Forbes, offers a fresh, globally-inspired collection of natural window and wallcoverings.



WALLCOVERING

MADELEINE

At once romantic and refined, the Madeleine wallcovering was inspired by a fern motif often used by Madeleine Castaing, the iconic 20th-century French designer and antiques dealer. Natural sisal is meticulously embroidered in a palette of sage, linden, and teal, creating a dimensional pattern of interlocking ferns, which is framed by a crisp windowpane grid.



WLMS77-30 Linden



WLMS77-54 Sage



WLMS77-55 Teal

GRASSWEAVE [WTS]

JACOB STRIPE

For Jacob Stripe, lustrous, textural ramie is handwoven in a variegated-stripe pattern that recalls the charming scalloped shop awnings found in French seaside villages. Its relaxed, sun-washed look and soft-hued palette provide the perfect complement to the Madeleine wallcovering.



LEMS76-30 Linden



LEMS76-54 Sage



LEMS76-55 Teal

Window Price Group: 5 | Max Width: 180" Available Styles: Roman, Roller, Top Treatment

Wall Width: 36" (91.4cm) | Length: 9yds (8.2m)



GRASSWEAVE [WTS]

This handwoven design is a modern interpretation based on ancient Japanese Sashiko stitching from the Edo period. A unique weave that combines functional embroidery with meticulous, decorative stitching to create a sophisticated mix of texture, color and pattern. features a 2" plain woven border

LEMS71-06 Ivory



LEMS71-09 Limestone



LEMS71-72 Ruby



LEMS71-57 Lapis



LEMS71-54 Malachite



WLMS75-42 Bronze



WLMS75-57 Lapis



WLMS75-54 Malachite



WLMS75-72 Ruby

WALLCOVERING

KAMAKURA

Merging geometric shapes with Japanese imagery, this complex composition depicts beauty and serenity in a thoughtful, artistic way. In transposing the stenciled design to a textured grasscloth, Smith has created a layered backdrop that can coordinate seamlessly with both modern and traditional interiors.

Window Price Group: 5 | Max Width: 180" Available Styles: Roman, Top Treatment

Wall Width: 36" (91.4cm) | Length: 8yds (7.3m)

Shown: LEMS71-54 City Stitch – Malachite, Traditional Style Roman WLMS75-54 Kamakura – Malachite, Wallcovering





CASCADE

An elegant and sophisticated use of the traditional striation pattern, employing soft colors of handwoven threads. The vertical stitch pattern is asymmetrical and highlighted by subtle but glamorous metallic strands.



LEMS70-12 Ivory



LEMS70-55 Malachite



LEMS70-51 Limestone

WALLCOVERING

MAJORELLE

Inspired by the famous French artist
Jacques Majorelle and his world-renowned
garden and home in Marrakesh, Morocco,
this sublime wallcovering features graphic
arrangements reminiscent of architectural
lattice screens found in palaces and
temples from Morocco to the Middle East.



WLMS73-06 Sandstone



WLMS73-32 Celadon

Window Price Group: 5 | Max Width: 180" Available Styles: Roman, Roller, Top Treatment

Wall Width: 36" (91.4cm) | Length: 8yds (7.3m)

Shown: LEMS70-12 Cascade – Ivory, Old Style Roman WLMS73-06 Majorelle – Sandstone, Wallcovering



CWMS81 Hinoki



CWMS80 Matsu



JUNSE

Inspired by traditional Japanese screens, this refined weave is handwoven with thinly sliced bamboo, allowing the sunlight to gently filter in.



CWMS82 Tochi



WLMS74-51 Amber



WLMS74-57 Red/Blue



WLMS74-18 Stone



WLMS74-30 Verde



WLMS74-12 Mist

WALLCOVERING


JAPÓN GARDEN


An enduring, woven wallcovering imbued with rich, bold patterns that evoke flora in unusual and unexpected ways. Inspired by antique, hand-carved abaca stencils, these designs bring depth and interest to any room. Handmixed, saturated pigments are printed over a neutral background to create a warm, artistic and inviting effect.

Window Price Group: 3 | Max Width: 94" Available Styles: Roman, Roller, Top Treatment

Wall Width: 36" (91.4cm) | Length: 8yds (7.3m)

Shown: CWMS80 Junsei – Matsu, Sudare Style Roman WLMS74-51 Japón Garden – Amber, Wallcovering





WALLCOVERING

AGRA LATTICE

Inspired by beautiful, hand-turned spindle designs used throughout Indian architecture for generations, Agra Lattice depicts a maze-like, hand-stenciled pattern with abstracts that play upon form, texture and movement. Smith has adapted the traditional spindle motif and has reinterpreted it into a rhythmic arrangement on rich, woven wallcovering that is as meditative as it is vibrant.



WLMS72-27 Sandstone



WLMS72-51 Limestone



WLMS72-57 Azul





H&F STUDIO CONCEPTS

ARCHETYPE WEAVES IN THE MAKING

Founded by artistic curiosity and aimed at presenting a grouping of individual, limited-edition designs of exotic fibers that, over time, may evolve and reside inside a broader collection.

LE4339 TWEED

Created of ramie and interweaving tones of refined gray and neutral warps, this openly checked pattern is a light and modern approach to historical tweed.








LE4842 HAVANA

Defined by distinctive plaid stripes enriched with an intricate check pattern adding depth and definition against a beige backdrop, Havana is loomed with hand-placed fibers of black abaca and thick, textural ramie. The sensibility is at once relaxed and tailored.









068 | HARTMANNFORBES.COM | 888.582.8780


Created in honor of the historical 18th century Tattersall blanket pattern, this modern perspective is composed of interwoven indigo warp threads and ramie, highlighting strong vertical lines with contrasting neutrals.





LE4715 MELANGE


A multihued mix of fibers marks the Melange design.
Ramie, palm, and black abaca are skillfully twisted
together to evoke the heathered look of eagle feathers.
The weave – distinctive and dense – combines natural
colors to create a slanted, impressionistic pattern.





LE4642 GROOVE

Lending a vibrant and earthy uptake on midcentury modern, this upbeat and textural design of abaca fiber is complemented with hand-placed water hyacinth and a continuous warp thread of woodsy neutrals.





074 | HARTMANNFORBES.COM | 888.582.8780

LE4918 TATAMI


A thick warp of doubletwisted palm yarns yields a textural landscape that conjures traditional Japanese mats. Handknotted fibers in two earthy colors combine to form a tonal grid pattern, while allowing light to pass through like a dimensional screen.

LE5051 PIMA

Masterfully interwoven with a mix of thick and thin ramie fibers creating a variegated palette, Pima features a freeform composition of subtle, open stripes. Elegant, white striations are reminiscent of cotton fields, which enhances the tactile richness and rustic-meets-refined feel.



Price Group: 4 | Max Width: 180" Available Styles: Roman, Roller, Top Treatment Available Styles: Roman, Top Treatment 888.582.8780 | HARTMANNFORBES.COM | **075**



LE4587 CABLE

Inspired by centuries-old traditional African hand braiding, this textural pattern is punctuated by intricately-braided dark ramie and enlightened by playful cream warp threads.



Price Group: 4 | Max Width: 180" Available Styles: Roman, Top Treatment

Shown: LE4587 Cable, Old Style Roman





CUSTOM WOVEN-TO-SIZE

In this time-honored, one-of-one method, we handweave each shade on traditional wooden looms to a window's dimensions. This painstaking technique comes with a longer lead time, but delivers an exquisite loom-finished edge on shades up to 180" wide, without seams. Each shade is then handfinished to the most exacting standards, with the highest-quality components, in our Oregon facility.

COLLECTIONS

GRASSWEAVE [WTS]
GRASSWEAVE [WTS] ESSENCE
GRASSWEAVE [WTS] ORIGINS
PAPYRUSWEAVE [WTS]



WOVEN-TO-SIZE

GRASSWEAVE

OUR SIGNATURE HANDWOVEN LINE

A modern collection of organic textures, earthy colors and sophisticated patterns. Artisanally handwoven of premium natural fibers, ranging from arrowroot, ramie, abaca, banana tree, vetiver root, palm leaf, water hyacinth and walingi.

ELEMENTS

Fresh, pure and timeless, this richly refined linen-like textile offers sophisticated beauty in a wide array of colorways ranging from neutral hues to dramatic darker tones.














LE1050 Sendal










LE1087 Georgette







LE1124 Togo





LE1160 Sapi

LE1109 Selatan



LE1187 Rinca

DRIFTWOOD

Inspired by the casual elegance of sun-washed driftwood, this design blends ivory with weathered hues of gold, grey and off-black.





GLIMMER

This lustrous fine weave is ethereal, almost weightless, accented with micro hand knots that inject a pared-down luxe aesthetic.




LE1003 Shantung




LE1303 Tamin



LE1051 Tulle



LE1360 Zanella






INTERWOVEN

Playing with the drama of light and dark, edge-cut reeds fade in and out of the neutral ground for a unique chiaroscuro effect.








LE1057 Seychelles

LE1056 Camaca



TABARET

Influenced by vintage European linen, this handwoven textile of ramie fiber offers subtle variegated stripes in nature's hues, creating a harmonious mix of status and pedigree.



LE2630 Lawn




LE2657 Lagoon




LE2660 Greylake



LE2645 Brownstone







GLISTEN

A delicate accent of silvery filaments infuses this collection with metallic that sparkles under incandescent lighting.



LE1403 Aura No Roller



LE1421 Calcite



LE1423 Nautilus

Grassweave [WTS] Grassweave [WTS]

RAINFALL


To create a pleasant variance, softly reflective metallic and colored warp threads dance with white ramie weft fibers in harmonious, handwoven choreography.



LE2021 Sunrise



LE2012 Dawn



LE2039 Dusk



LE1032 Namale



LE1024 Hutan


PATHWAYS

Stripes are the hallmark detail in this collection of exquisite gauzy weaves. Presented either as open or feathered stripes.



LE1020 Awan

Shown: LE2021 Rainfall - Sunrise, Old Style Roman





LE2203 Whitecap




LE2212 Sandle




LE2257 Lapis

TARTAN

Artisans masterfully guide shuttles wound with handspun ramie, in variegated thicknesses, through a composition of colored threads to achieve this haberdashery-inspired tartan pattern. The occasional appearance of hand-tied knots enhances the design's tactile richness and approachability.



LE2215 Briarwood



LE2260 Cobblestone

JAZZ

Inspired by the visual rhythm of classical guitar strings, the Jazz Series imbues the tonal qualities of a bygone era, yet leans toward the future.





LE4006 Tremolo










Price Group: 4 | Max Width: 180" Available Styles: Roman, Roller, Top Treatment







TISSAGE


Inspired by horsehair weaving traditions, layers of chestnut, grey, caramel and cocoa are woven for a rich texture. Perfect for dramatic shading statements.



LE1239 Dapple



LE1257 Halus



LE1218 Cremello



LE1242 Arabian



LE1255 Sorrel

CROSSHATCH

A chic interpretation of chambray fabric, this series is woven with palm fibers and Italian-inspired spun yarn that shows evidence of its innovative construction.

LE1606 Natural

LE1609 Wheat



LE1618 Flax





LE1639 Dust


LE1660 Thunder





WICKER

The legacy of hand-weaving wicker basketry and furnishings dates back to the ancient Mesopotamians. Inspired by this tradition, Wicker offers a superior balance of woven textures and natural hues.



LE4106 Cane



LE4136 Willow



LE4187 Rattan





RHYTHV

Inspired by indigenous music tradition and its melodic essence, this artisanal textile series is handwoven using original foot-treadle looms. This intensive process results in patterned compositions that add a vibe of tribal heritage to an interior space.



LE2912 Beat




LE2739 Keys






LE2781 Notes







AURA

A complex design with a spirited sensibility, this refined weave creates a gentle and meditative atmosphere.







LE3312 Charisma



LE3315 Karma

LE3387 Chakra


Price Group: 4 | Max Width: 180" Available Styles: Roman, Roller, Top Treatment

LE3309 Mystique






LE2303 Blanc



LE2306 Naturel

MACRAME

A bohemian expression with a free spirit, this uniquely woven natural textile is unassumingly elegant, offering a casual charm in its soft, muted color palette.



LE2336 Gris




Grassweave [WTS] Grassweave [WTS]

INTERBRAID

Intricately handwoven ramie braids in pale grey and golden wheat delicately rise above a finely woven field. The unique horizontal pattern has a gentle rhythm which lends a natural restfulness and comfort to a room.



LE1906 Blonde



LE1939 Ash





LE1903 Champagne



Price Group: 4 | Max Width: 180"

Available Styles: Roman

LE1960 Heather

MESA

Inspired by Southwestern weaving traditions, palm and ramie fibers in modern earth tones mingle with hand-placed water hyacinth strips for textural dimension. This tapestry-like design adds luxurious layers of warmth and artistic beauty to an interior.



LE2115 Pueblo



ILLUMINATION

A minimalist weave with subtle sheen for nonchalant luxury.

Layered shadings of ivory and misty grey offer elegance and beauty.





LE1301 Barege No Roller

LE1064 Madras



LE1292 Pasir



LE1284 Bishan




Grassweave [WTS] Grassweave [WTS]



INTERWOVEN I

This intricate open weave evokes contemplation and relaxation with its nuanced palm, ramie and soft yarn textures.



LE2503 Imperial



LE2515 Solana



LE2521 Delmar



LE2536 Clearwater

THATCH

The beautiful texture of a thatched roof is the inspiration for this series, a medium-weight textile offering privacy and a casual point of view to an interior.










LE1100 Cassimere



LE1805 Buckskin







LE2409 Root



LE2439 Stem

EARTHEN

Handwoven of vetiver, a hearty organic root fiber with a warm woodsy scent, this weave is grounded and earthy offering interiors a complex textural identity that is exotic, yet modern.



LE2487 Seed

Grassweave [WTS] Grassweave [WTS]



CABANA

Densely-woven contrasting fibers in subtle hues create a relaxed and approachable weave in a sand tone that evokes a laid-back island vibe.



LE1130 Palm



Referencing the raw beauty of high desert geology, naturalistic color bands are stacked to achieve a strie effect. Arrowroot fibers in shades of desert sand combine for tonal beauty.





LE1512 Dune



LE1530 Sage

WOODSTOCK

A naturalistic design in deep woodland colors of walnut, moss and straw. This weave summons a cozy mountain feeling.



LE1169 Moorea





WOVEN-TO-SIZE

GRASSWEAVE ESSENCE

A SHADE FOR EVERY ROOM

A versatile plain weave of ramie fiber, providing a design foundation for every space and style.

Lightweight construction and sophisticated colorways pair with a wide range of other H&F collections and features a myriad of custom capabilities.

NEUTRAL TONES

Muted colors with underlying hues that can change depending on the lighting.

Complements primary and secondary colors.





LE3003 Cloud

LE3006 Shell








LE3012 Sand

LE3027 Cork

LE3118 Brush





EARTH TONES

Colors found in nature, earth tones create a warm and peaceful interior.









LE3015 Muslin




LE1039 Lustring



LE3018 Sterling

Grassweave [WTS] Essence

Evocative of water, cool tones induce a feeling of relaxation and calm.



WARM TONES

Warm tones breathe energy, positivity and a sense of sunshine into any room.



LE1012 Farandine







LE3130 Bisque






LE3030 Fescue



LE3154 Garden



LE3054 Sprig




LE3057 Denim




LE3051 Sunray



LE3066 Pinecone




LE3072 Terra



LE3078 Meadow

Inspired by gemstones, jewel tones have a high level of color saturation that adds a luxurious dynamic to any interior.



LE3087 Onyx





WOVEN-TO-SIZE

GRASSWEAVE ORIGINS

A DESIGN INDUSTRY CLASSIC

Drawing insight from the past to carry tradition forward, this collection of classic evenly-spaced warp designs made of palm, bamboo husk, and other exotic fibers, delivers beautiful light-play as sun rays gently filter through the open grass weaves.



HAVEN

Ramie, prized for its beauty and softness, is in full effect in this wondrously airy weave, offered in a delicately neutral palette of warm white and golden straw.



LE1200 Canera



LE1207 Tiaki



Grassweave {WTS}
Origins
Origins



HERITAGE

An update on a traditional grassweave design, the subtle sheen and dressy softness of arrowroot provides a seductive allure.



LE1300 Cire



LE1305 Atlas



LE1860 Armure



VINTAGE

A relaxed timeless grassweave pattern that blends effortlessly with contemporary and traditional interiors alike. The matte finish demonstrates a natural and organic nature.



LE1803 Parchment



LE1151 Chamois



LE1150 Leno



LE1154 Crentone

Price Group: 4 | Max Width: 180"





INTERLACE

Soliciting an interplay between light and fiber, this innovative warp-yarn structure and gauze-like ramie fibers candle incidental light in a graceful dramatic dance.



LE3209 Tawny



LE3215 Ember

Price Group: 4 | Max Width: 180" Available Styles: Roman

TRESTLE

Lending a contemporary charm to any room, this weave captures attention with memorable stripes woven in tone-on-tone arrowroot.



LE1336 Samet






WOVEN-TO-SIZE

PAPYRUSWEAVE

MOMENTS OF MINDFUL ZEN

An unassuming, refined elegance defines this modern collection of hand-loomed wood-pulp fibers.


Designed in textural patterns with soft tonal hues that invite a serene and tranquil mood to interiors.




NEW

REFLECTION

Lightweight papyrus produces a rich textural backdrop for refined threading in this soothing series. Reimagining classic designs, the rhythmic black-and-white warp forms an open, irregular stripe pattern bordered by a distinctive finished edge that frames the design.



PE609-87 Meditative Black



PE609-36 Insightful Grey



Price Group: 3 | Max Width: 150" Available Styles: Roman, Roller, Top Treatment

UNITY

Loomed of gently twisted strands of papyrus, Unity's sumptuously soft texture is balanced by a double warp that delivers definition to the relaxed weave. The series features a diaphanous design that allows light to pass through, its airy look and peaceful color palette lending a Zen sensibility.



PE608-03 Peaceful Dove





PE608-09 Common Ground



PE608-36 Gracious Grey



Price Group: 3 | Max Width: 150" Available Styles: Roman, Roller, Top Treatment

Shown: PE608-03 Unity – Peaceful Dove, Old Style Roman WL425-18 Beachfront – Bandon, Wallcovering Papyrusweave [WTS]





PE606-03 Heavenly White

AWARENESS

With a simple and understated elegance, this design connotes a rustic simplicity and stillness.



PE606-06 Thoughtful Ivory



PE606-36 Poised Grey



PE607-09 Imbued Sand



PE607-60 Composed Grey



PE606-09 Conscious Beige



PE606-60 Dignified Grey



PE600-03 Pure White



PE600-09 Serene Sand




PE600-36 Placid Grey



PE600-06 Sacred Desert



PE600-30 Wise Sage



PE600-60 Steady Graphite

CLARITY

This linen-like weave lends quiet sophistication to a room with its exquisite refinement. Invitingly soft and supple, it comes in an elegant spectrum of hushed neutrals from Pure White to Steady Graphite.



BALANCE

A lightweight weave that effortlessly blends a chalky-white ground with tones of soft cream, grey or green, resulting in a heathered look that is gentle and approachable.




PE601-06 Soothing White



PE601-30 Gentle Green




PE601-36 Soft Grey



Price Group: 2 | Max Width: 150" Available Styles: Roman, Roller, Top Treatment





HARMONY

This captivating design attracts considerable attention with its unique variegated pattern. Pulp fibers, in harmonious hues, are woven together to create a medium-weight shading option that lends character and contrast to a room.



PE602-03 Divine White



PE602-51 Healing Agate



PE602-09 Blended Raffia



PE602-60 Diverse Grey



PE602-42 Infused Bark



PE602-63 Noble Slate

Price Group: 3 | Max Width: 150" Available Styles: Roman, Roller, Top Treatment

ENLIGHTENMENT

Lightweight and loosely structured, this weave filters sunlight without obscuring outside views. Delicate mottling makes the sun-bleached palette even more intriguing.



PE604-03 Inspired White



PE604-30 Peaceful Green



PE604-06 Restful Ivory





PE604-09 Relaxed Sand



PE604-60 Vibrant Grey



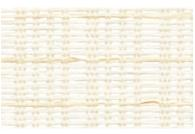
Price Group: 2 | Max Width: 150" Available Styles: Roman, Roller, Top Treatment





TRANQUILITY

Reminiscent of Japanese screens, this open framework of line and space is created using two different colored pulp weft fibers in combination with stylized warp threading. The artistry of the weave and color selection reflects an understated, modern sensibility.



PE605-03 Cozy White



PE605-36 Passive Grey



PE605-30 Easy Green



PE605-09 Quiet Beige



PE605-60 Cool Grey

Papyrusweave [WTS] Papyrusweave [WTS]

SERENITY

A design traditionally woven in grass fibers, this textural weave is thoughtfully updated in contemporary pulp fiber with a striking 3.5" warp. Its airy woven fibers and earthy color palette set a contemplative mood.



PE603-03 Calm White



PE603-06 Mindful Ivory







PE603-30 Mellow Green







PE603-36 Sulky Grey

PE603-60 Tranquil Grey



PE603-21 Blissful Bark





PE603-15 Kind Grey

SERENITY II

Offering the same color and texture as the Serenity 3.5" warp, this 5" warp is a timeless design, allowing the fiber to drape in a soft scalloped pattern.











PE603-30w Mellow Green










PE603-15w Kind Grey

Price Group: 2 | Max Width: 150" Available Styles: Roman, Top Treatment



IN-STOCK TTS TAILORED-TO-SIZE

To accommodate shorter lead times, we handweave our natural fibers into roll goods which are inventoried in our Oregon finishing facility. Here, artisans tailor the weave to the specified window size and hand finish the edges — again, crafting each shade on a one-of-one basis.

COLLECTIONS

GRASSWEAVE [TTS]
PAPYRUSWEAVE [TTS]
COLOURWEAVE [TTS]



TAILORED-TO-SIZE

GRASSWEAVE

LEGACY FIBERS AND TEXTURES

This timeless, textured collection tailored of legacy natural fibers has a relaxed and comfortable charm.

Classic jute, bamboo, river reed and sea grass are woven in a broad range of designs, from Japanese Miyabi inspired refinement to bold and chunky.

LINEN

Crisp, minimal and delightfully modern, this series has the natural approachability of linen fabric. Offered in a color palette that complements a wide range of interior color schemes.



No.91w Winter Linen



No.91m Morning Linen



No.91d Dusk Linen





Price Group: 2 | Max Seamless Width: 96" Available Styles: Roman, Top Treatment Grassweave [TTS]

ESSENTIA

Woven jute fibers distilled to their essential beauty, this lightweight textile is available in a range of delicately heathered earth tones.







KW116 Ame



KW112 Kumo

BLOSSOM

A micro-fine jute textile offered in two neutral colorways to complement an array of interior styles.






KW95 Lotus Blossom

KW92 Pacific Basin





BASIN

Elegant and finely tailored, this weave offers quiet serenity and soothing tones of sandstone, dappled grey and cocoa brown.





No.95 Saru Basin



No.92 Mu Basin



No.90 Kanto Basin

Price Group: 2 | Max Seamless Width: 96" Available Styles: Roman, Top Treatment

Grassweave [TTS] Grassweave [TTS]



PRAIRIE

A prairie landscape of light and dark shading is translated into a jute weave interspersed with wild river reeds.



No.13n Natural Prairie Max Width: 96"



No.13s Shadow Prairie Max Width: 96"



No.25r Bamboo Rustic w/Reed

BAMBOO

A unique and differentiated bamboo design that displays creative panache with a combination of flat and rounded fibers woven with a double warp pattern.



Sustainably cultivated premium bamboo strips are hand laid and woven in a minimalistic pattern offering privacy with style.



No.31r Taki Rustic



No.31 Taki Caramel



Shown: No.31 Taki - Taki Caramel, Old Style Roman with Edge Binding



PAPYRUSWEAVE

A WELL-TRAVELLED COLLECTION

A collection of wood-pulp fiber designs, celebrating legendary techniques found in global weaving communities. Influenced by Asian silks, Navajo weaves, European tapestries, Ottoman rugs and other weaving heritages.





PW50 Snow Lantern

ZEN

Zen philosophy suggests uncluttered simplicity will stimulate tranquility. The Zen series adorns this philosophy with its refinement.



PW153 Rake Sand



PW52 Stepping Stone



PW154 Rock Garden

Price Group: 1 | Max Seamless Width: 72" Available Styles: Roman, Roller, Top Treatment

WOOLEN MILL

The value of woven wool blankets dates back to the earliest expeditions across the American West. Inspired by this legacy, the Woolen Mill series offers a superior balance of rustic textures and natural colors.



PW157-09 Buff






PW157-33 Sky



PW157-36 Heathered



PW157-66 Bruine



Price Group: 2 | Max Seamless Width: 72" Available Styles: Roman, Roller, Top Treatment Papyrusweave [TTS]

ARMENIA

Inspired by the cultural transformation of the Persian empire, the Armenia series plays with the drama of light and dark pulp fibers to influence the mood of a room.



PW101s Sumac





PW101c Cattail



PW101t Thistle



BASKETRY

Ranging from highly functional to artistic masterpieces, basket weaving is an art form that spans cultures around the world. The Basketry series draws on this functional expression with five wide-warp designs in a neutral palette.



PW158-09 Fawn



PW158-36 Dusty

PW158-66 Cocoa

Papyrusweave [TTS] Papyrusweave [TTS]

SILK ROAD

When Chinese silk was first discovered, it became a treasured commodity that merchants would travel far and wide selling to wealthy rulers and nobility. The Silk Road series emulates these rich textures valued across the historic trade route.







PW10w Pearl Silk

PW10b Antique Silk

PW10p Porcelain Silk

Price Group: 1 | Max Seamless Width: 72" Available Styles: Roman, Roller, Top Treatment

PHARAOH

As early as 4000 BC, ancient Egyptians would pound and weave papyrus plant fibers to create paper. The Pharaoh series pays tribute to the ancient craftsmen who created the pulp fiber to record the legacies of the wealthy.





PW94g Ibis



Price Group: 2 | Max Seamless Width: 96"

Available Styles: Roman, Top Treatment



HIMALAYA

Himalayan artisans have been crafting woven rugs since the first Buddhist temples were built in the early Gupta period (4th century AD). Buddhist monks used natural fibers and natural dyes to create simple yet spiritual designs, similar to that of the Himalaya series.







PW89e Everest

Price Group: 2 | Max Seamless Width: 72"

Available Styles: Roman, Top Treatment

PW89L Lhotse

PW89a Annapurna




TAILORED-TO-SIZE

COLOURWEAVE

AN ART-INFUSED PORTFOLIO OF WEAVES


A palette of designs woven of the inside peel of sustainably-grown bamboo. Custom-painted or stained-to-order by local artisans in modern and traditional matchstick patterns.

Available in standard or custom colors.



MODERN

A handcrafted double warp updates this traditional weave to a clean contemporary aesthetic. Woven with sustainably sourced bamboo, this design makes a crisp architectural statement.




Price Group: 2 | Max Width: 120" Available Styles: Roman, Top Treatment

CUSTOM COLOURS

Custom painted to order in modern and traditional matchstick patterns to match a room's colors, furnishings or cabinetry.

Shown: Modern Colourweave in Grassweave Essence color match

PAINTS CLASSIC An interior design classic, bamboo shades gently filter sunlight with low-key natural beauty. This design features slender-grained bamboo reeds in painted tones. CW70 Frost PG2 CW29 Quartz STAINS CW09 Sand Dollar CW71 Sand Dune CW45 Bolivian Maple CW46 Peruvian Walnut CW48 Chilean Cherry CW47 Brazilian Teak



Price Group (PG): 1, 2 | Max Width: 96" Available Styles: Roman, Top Treatment





CW49 Minkwood

Max Width: 96"

Max Width: 96"




CW50 Brickwood

CW51 Bark

WOODLAND

An exquisite layer, Woodland pairs beautifully or can anchor a window setting to create an instant refuge of relaxation. Colorways stained in warm hues of rustic timbers and woodsy bark.



Price Group: 1 | Max Width: 96," 120" Available Styles: Roman, Top Treatment



SOFT NATURAL FABRIC

A fresh translation of textural classics, our Soft Natural Fabric collection offers hints of the exotic while remaining grounded in the modern moment. Loomed in some of the world's oldest and most revered textile mills, fibers are carefully spun and dyed to a rich and earthy color palette.

ERTHEWEAVE





NEW

BRUSHED

A soft textured sheer linen milled in the Belgium countryside. Offered in a palette of neutrals to work harmoniously in the home and to coordinate with our natural woven shades.



EW151-03 Amaryllis



EW151-06 Lily



EW151-09 Foxtail



EW151-15 Silverdust




EW151-39 Seaholly



EW151-27 Millet





EW151-45 Allspice



EW151-87 Hollyhock

SAHARA

Resembling windblown desert sands, this luxury linen exhibits a delicate rippling of soft color favoring the natural beauty of the desert. (shown railroaded)





EW150-03 Salt

EW150-06 Dune





EW150-09 Sandwash


EW150-12 Plateau





EW150-57 Oasis

EW150-72 Sundown



Price Group: 4 | Max Seamless Width: 114" Available Styles: Roman, Top Treatment



MIRAGE

Heat reflecting from the barren desert floor delivers playful light refraction. The organic pattern of the Mirage Series captures this seemingly random effect.







EW149-09 Glow

EW149-12 Luminous







EW149-30 Echo

EW149-03 Glint

EW149-36 Illusion

EW149-79 Phantom

Price Group: 4 | Max Seamless Width: 114" Available Styles: Roman, Top Treatment

Shown: EW149-30 Mirage – Echo, By-the-Yard LE3130 Essence – Bisque, Rollerfold Style WL424-12 Baja – Desert Sands, Wallcovering



WEATHERED

The natural stone-washed palette of this soft, medium-weight linen delivers an easygoing attitude embodying a lived-in, carefree lifestyle.



EW104-12 Limestone



EW104-18 Sandstone



EW104-30 Greenstone NEW



EW104-32 Moonstone



EW104-57 Bluestone NEW



EW104-60 Graystone



Shown: EW104-18 Weathered – Sandstone, By-the-Yard LE1057 Interwoven – Seychelles, Old Style Roman







FIELDS

A perfect expression of harmony in design. This linen beautifully blends two distinct textures into one evocative pattern. Gentle earth tones and visual texture from vertical warp fibers evoke images of undulating flax fields at harvest.



EW148-06 Loam NEW



EW148-51 Bloom




EW148-12 Earthen



EW148-57 Petal



EW148-39 Root



EW148-84 Peat

Price Group: 4 | Max Seamless Width: 114" Available Styles: Roman, Top Treatment Soft Natural Fabric
Ertheweave
Ertheweave



RIBBED

With a raised pinstripe pattern, this sheer linen brings casual chic to an interior. The multi-color thread detail offers a dynamic and differentiated look.



EW105-06 Buff



STRIE

An inspired melange of linen threads are loomed into an elegant heathered weave.

This sheer linen has a chic quality that elevates the style of a room.



EW147 Lagoa Max Seamless Width: 55"



EW141a Andari PG Max Seamless Width: 50"



EW141t Tijura Max Seamless Width: 50"

PG3

Shown: EW105-06 Ribbed - Buff, By-the-Yard





EW109-06 Cotton




EW109-12 Burlap




EW109-21 Cloth NEW

CORDS

Elegance with a rustic twist, this design features tufted cords artistically embroidered onto a heavy linen ground. As wearable as fashion, this contemporary textile will dress any window in chic style.



EW109-15 Canvas NEW



EW109-54 Knapsack NEW

SHEER STRIPE

An open-weave striping adds visual interest in this sophisticated sheer linen. Offered in a contemporary neutral palette with tonal heathering.





EW144b Balem



EW144n Natal



EW144o Ounda



EW144r Recliffe



PLAID

A traditional windowpane check pattern is masterfully adapted in a striking linen weave. A heavy, coarse thread woven in the weft, gives this fabric tactile interest and contemporary character.



EW145s Sao' Luis



EW145m Marceio





ARBORETUM

With an elegant, vintage feel, this sheer design layers a charming abstract leaf motif on a warm cream backdrop.



EW108-21 Bask



EW108-60 Shade


A breezy lightweight linen that captures a modern geometric vibe. Offered in misty neutrals and blue, this hypnotic pattern of abstract ogees comes together to make a big impact.



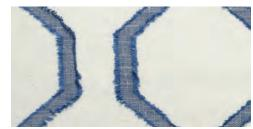
EW257 Angulo



EW259 Contorno



EW256 Praca



888.582.8780 | HARTMANNFORBES.COM | 209

EW258 Moldar

Price Group: 5 | Max Seamless Width: 114" Available Styles: Roman, Top Treatment

Shown: EW108-60 Arboretum – Shade, By-the-Yard, Pillow EW104-60 Weathered – Graystone, Flat Style Roman

Price Group: 5 | Max Seamless Width: 53" Available Styles: Roman, Top Treatment

Shown: EW259 Geometry - Contorno, By-the-Yard LE1124 Driftwood - Togo, Old Style Roman WL364 Santa Lucia - Cypress, Wallcovering



PERFORMANCE FABRIC

A collection of designs using man-made fibers woven to achieve peak performance characteristics including heat and glare reduction, UV filtration and privacy.

These fabrics are durable, meet or exceed commercial fire standards and are virtually maintenance-free.

ECOWEAVE PRIVACY SOLARSCREEN




ECOWEAVE GREEN PERFORMANCE




An eco-friendly, low-impact solution. Greenguard certified. PVC-free. Tightly woven, with a tailored feel, in soft, natural hues that nicely complement our natural woven collections.

TRANSLUCENT 3% OPENNESS










BLACKOUT









EC200-15 Quartzite EC200-60 Pyrite

EC100-15 Quartzite

Performance Fabric Privacy Fabric

PRIVACY FABRIC DESIGNED PERFORMANCE

A broad collection of decorative fabrics with the look and feel of rich cloth in a soothing range of colors. Sheers to gently filter light, Translucent to dial the sun down, and Blackout to block the sun.



TRANSLUCENT

This sheer privacy fabric provides ease of handling and care. With a linen-like texture, it softly filters light, while providing a natural look.







PFSH02 Linen





PFSH06 Asher

TRANSLUCENT





A refined texture displays a soft contemporary design which coordinates beautifully with our natural textiles.

U06 Ivory









U36 Dove Grey











U87 Lava

BLACKOUT

A uniquely designed Blackout fabric that provides light blockage when room darkening is needed. With a range of decorative colors, the 7000 series has the look and feel of rich cloth with a PVC-free composition.









P63 Birch

P18 Sandy







Q09 Tan

Q36 Light Grey

Q39 Pebble



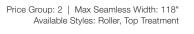





Q58 Mushroom

V39 Graphite

Q87 Black








BLACKOUT

A modern textured design that offers light blockage when room darkening is needed. PVC free, the 9000 series inherently blocks heat loss and reduces UV transmission.









G00 Bright White

G03 Snow

G06 Natural








G09 Wheat

G15 Smoke

G36 Greige









G60 Granite

G63 Charcoal

Price Group: 3 | Max Seamless Width: 118" Available Styles: Roller, Top Treatment

Performance Fabric Performance Fabric Solarscreen Solarscreen

SOLARSCREEN DURABLE PERFORMANCE

Blending vinyl-coated fiberglass and polyester yarns with the latest in green PVC technology, Solarscreen lets you balance outward visibility and shade with just the right degree of openness.


14% OPENNESS

TRANSLUCENT

Combining vinyl coated fiberglass and polyester yarns, the 3000 series is woven into a rib design for a distinct look and color palette. The 14% openness lets in more natural light while providing outward visibility.




Q17 Sand Dollar



V01 Pale Grey



Q01 Mushroom Sand



V02 Ninja Grey


TRANSLUCENT

5% OPENNESS

This woven design combines the durability of vinyl coated polyester with the latest in green PVC technology.



P06 Chalk




Q12 Pebblestone




Q16 Tobacco







V07 Pewter



V10 Ebony





TRANSLUCENT

3-10% OPENNESS

This jacquard fabric design combines rich, textured yarns with traditional patterns in natural rich earth tones. Woven from vinyl coated polyester and uncoated polyester yarns, these fabrics are as durable as they are beautiful.

SW5060 Matsutake

Openness: 10%

THE THE PROPERTY OF THE PROPER Walle Helle Helle Helle angnangnangnangnang

SW5046 Morrell Openness: 7%

SW5092 Porcini Openness: 5%

SW5012 Beech NEW Openness: 5%

SW5062 Bolete NEW Openness: 5%



SW5089 Enoki Openness: 3%



SW5091 Parasol NEW Openness: 3%



SW5066 Sarcodon NEW Openness: 5%

Price Group: 3 | Max Seamless Width: 98" Available Styles: Roller, Top Treatment



NATURAL WALLCOVERING

WE SEE WALLS AS WINDOWS, TOO.

The presence of light and shade on a wall should always enhance your natural surroundings. Our collection of authentic grasscloth surface materials is created from rapidly-renewable fibers such as abaca, sisal, ramie and jute. Each textile is woven and finished by hand before being carefully backed and trimmed.

Here you'll find sanctuary, and inspiration wall-to-wall. From the warm, herbal tones of wine country to traditional Southern geometry, each design reflects a distinctly American personality.

An all-embracing way to feel even more at home.

GRASSCLOTH
PAPER WEAVE
SPECIALTY

BAJA

Resembling the majestic sandy coastlines in the summertime, the Baja Series radiates with a warm and inviting pale, sandy-patina unique to natural fibers such as mother of pearl, raffia and waterlily.



WL424-03 White Sands



WL424-06 Coral Sands



WL424-12 Desert Sands













SEABOARD

Inspired by that fleeting moment when the sea mist-covered boardwalk mirrors the sunset, Seaboard reflects this elegantly subtle shimmer in unique designs using fibers of abaca and hand-stripped water lilies.



WL414-03 Cape





WL414-12 Landing



WL414-36 Pier



RIVERFRONT

Resembling reflective waters of a river winding through a city, the Riverfront series is highlighted by golden metallic threads interwoven within soft white and silver abaca.



WL415-03 Sail



WL415-36 Mooring

HARBOR

Sailboat-dotted inlets and ocean sunbeams inspired this eye-catching design. Hearty bac bac fiber is hand-stripped, handwoven, backed with colored paper, then washed with white or metallic pigments. This artisanal process creates a dimensional wallcovering of extraordinary character.



WL420-21 Nantucket



WL420-45 San Juan



WL420-42 Rockport



WL420-51 Catalina

Natural Wallcovering Natural Wallcovering Grasscloth Grasscloth

ISLAND COAST

Elemental marine hues wash over this classic handwoven raffia weave with clear lacquer finish for subtle sheen. A contemporary classic that invites the outdoors in.









WL418-15 Pebble



Width: 36" (91.4cm) | Length: 8yds (7.3m)

WL418-42 Tortoise



PENINSULA

Mineral browns and seafoam greens swirl and eddy in energetic motion over handwoven raffia with exposed micro knots. A pearlized glaze adds subtle glimmer to the weave and lends instant radiance to a space.



WL417-15 Sea Foam




WL417-45 Beach

Width: 36" (91.4cm) | Length: 8yds (7.3m)



WL417-33 Sea Break



WL417-60 Haze



BEACHFRONT

At once relaxed and refined, Beachfront captures its namesake coastal feel. Artisan-loomed of textural raffia, its hand-painted fibers reveal variable brushstrokes for a laidback look. The colorized warp combined with whitewashed weft fibers in an open weave creates a dimensional, sun-dappled appearance.



WL425-18 Bandon



WL425-32 Seaside



WL425-36 Newport

Natural Wallcovering Grasscloth



SUNDANCE

The Utah Canyonland is a revered place devoted to the exploration of art, nature and cultural heritage. Constructed from tightly-woven paper fiber, the Sundance color palette is a striking combination of variegated earth tones with gold metallic overlay.













WL407 Elkhorn WL403-65 Wasatch Peak

WL408 Deer Valley

CASCADIA

An energetic metropolis is nestled between the volcanic peaks of the Cascade Range and the shimmering waters of the Puget Sound. Fresh and dynamic, these weaves embody the beauty of the Pacific Northwest.



WL310 Rainier

WL315 Pinehurst

WL314 Madrona

WL311 Queen Anne

WL316-84 Sandpoint

Width: 36" (91.4cm) | Length: 8yds (7.3m)

236 | HARTMANNFORBES.COM | 888.582.8780 Shown: WL406 Sundance - Rockport, Wallcovering Width: 36" (91.4cm) | Length: 8yds (7.3m) Natural Wallcovering Natural Wallcovering Grasscloth Grasscloth





WL358 Sonoran



WL354 Sweetwater



WL353 Ridgecrest



WL352 Mineral Springs

HIGH DESERT

The High Desert series combines the stark beauty of the back country with the tenderness of life that thrives there. Striated, textured and dramatic, each weave exudes the warmth and character that draws people to the desert.



WL359 Mojave



SANTA LUCIA

Windswept seas and rugged shorelines are nearly palpable in the weaves of the Santa Lucia series. Each pattern gracefully infuses visions of cleansing mists, wild bluffs and coastal skies into any interior.





Width: 36" (91.4cm) | Length: 8yds (7.3m)

Natural Wallcovering Grasscloth



BIG SKY

The spectacular color display of Montana's open ranges is translated into this vigorous textural weave of jute and linen. Exposed knots and striated sagebrush colors contribute to a strong linear design.



WL419-21 Badlands



WL419-33 Bighorn



NORTH ESTATE

The hand-hewn weaves of the North Estate series provides walls with a cultivated and distinct patina reminiscent of fertile, sun-dappled valleys draped with vine-ripened fruit.



WL322 Chateau

WL323 Barrique



WL321 Blanc



WL326 Domaine

Width: 36" (91.4cm) | Length: 8yds (7.3m)

Shown: WL419-21 Big Sky – Badlands, Wallcovering **240** | HARTMANNFORBES.COM | 888.582.8780 | Width: 36" (91.4cm) | Length: 8yds (7.3m) | S88.582.8780 | HARTMANNFORBES.COM | **241**

Natural Wallcovering Paper Weave

ACRE

High on a Montana plateau at the edge of a pond, sun-bleached grasses sway in the wind. Horses gather to sip the clear water. These designs draw upon the serenity of the breeze, grass and water.



WL409-15 Chaff



WL409-12 Oat



Width: 36" (91.4cm) | Length: 8yds (7.3m)

WL409-21 Hay




TAHOE

Drawing inspiration from the golden tones that ignite the lip of Lake Tahoe's snow-lined shores, this series' blended weave of gold metallic threads into a woven paper backdrop encapsulates Tahoe's stunning late winter evenings.




WL410-06 Snowdrift



WL410-12 Icecap

Width: 36" (91.4cm) | Length: 11yds (10m)



WL410-21 Sundown

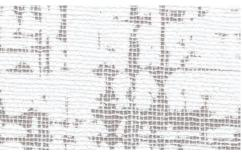


WL410-81 Starlight





This refined wallcovering conveys the energy of urban construction. An abstract grid design is enlarged, rotary printed, then a thin layer of linen delicately hand applied to soften the effect. The result is a seamless backdrop that adds an element of the unexpected.




WL422-15 Boulevard





WL422-60 Skyway



WL422-84 Rooftop

Natural Wallcovering
Specialty
Specialty




DISTRICT

The unmistakable history of our nation's capital is reflected in the District series' warm colors and clean lines, which honor the past while celebrating today's contemporary design ideals.



WL304 Georgetown

WL302 Dupont





WL303 Trinity

WL305 Bethesda

CATHEDRAL

Resembling the glossy bark of rain-soaked aspens in the Cathedral region of the Colorado mountains, this innovative design is created with hand-sliced cork skillfully placed on metallic backing paper, then printed with a design inspired by winter woodlands. This meticulous process results in a lasting impression.



WL423-03 White Gold



WL423-39 Bronze



WL423-09 Gilded



WL423-18 Copper



Natural Wallcovering Specialty



ALPINE

Hand-stripped cork reminiscent of snowcapped summits, rich pine forests and glacial meadows brings home the seldom-experienced richness of a soft-to-the-touch wilderness.













WL381 Lincoln Park

LAKE SHORE

The radiant finish of the Lake Shore series is reminiscent of skyscrapers rising up from Lake Michigan in downtown Chicago. Hand-peeled cork is backed with metallic paper and hand blocked with a metallic finish.





WL382 Bucktown

WL383 Edgewater




Natural Wallcovering
Grasscloth Specialty



NORTHSANDS

The Northsands series features a neutral palette of vertical mica sand stripes against the subtle shimmer of a metallic backdrop. Northsands can be installed railroaded to create a horizontal stripe.



WL412-36 Sterling



Width: 36" (91.4cm) | Length: 11yds (10m)

WL412-03 Pearlescent



COASTLINE

Reflecting the dramatic rise and fall of the ocean tide, the Coastline series presents an oversized, herringbone-inspired mica sand pattern complemented by a dramatic metallic backdrop.



WL413-03 Clouded



WL413-84 Eclipse



BY-THE-YARD TEXTILES

Our yardage programs are ideal for architects, designers, custom workrooms or automation specialists who want to use our textiles in their projects for a variety of uses.

Refer to Weave Detail and Price List for available options.

AMY MEIER	N/A WLMS75-54 Malachite, p054	4 LE1939 Ash, p112	4 LE3154 Garden, p129	3 PE607-60 Composed Grey, p148 2 CW70 Frost, p186	3 EC100-15 Quartzite, p213	N/A WL321 Blanc, <i>p241</i>
PG NUMBER NAME	N/A WLMS75-54 Malacritte, p054 N/A WLMS75-57 Lapis, p054	4 LE1939 Ash, <i>p112</i> 4 LE1960 Heather, <i>p112</i>	4 LE3154 Garden, p129 4 LE3418 Linseed, p127	3 PE607-60 Composed Grey, p148 2 CW70 Frost, p186 3 PE608-03 Peaceful Dove, p146 2 CW70d Frost, p185	3 EC100-15 Quartzite, <i>p213</i> 3 EC100-60 Pyrite, <i>p213</i>	N/A WL321 Blanc, <i>p241</i> N/A WL322 Chateau, <i>p241</i>
5 LEAM30-03 Parchment, p029	N/A WLMS75-72 Ruby, p054	4 LE2012 Dawn, p094	. EE0.10 Emocod, p.12.	3 PE608-09 Common Ground, p146 2 CW71 Sand Dune, p186	4 EC200-03 Agate, p213	N/A WL323 Barrique, p241
5 LEAM31-03 Strie Chalk, p026	N/A WLMS77-30 Linden, p053	4 LE2021 Sunrise, p094	GRASSWEAVE [WTS] ORIGINS	3 PE608-36 Gracious Grey, p146 2 CW71d Sand Dune, p185	4 EC200-06 Calcite, <i>p213</i>	N/A WL326 Domaine, <i>p241</i>
5 LEAM32-03 Hatch Chalk, p026	N/A WLMS77-54 Sage, p053	4 LE2039 Dusk, p094	PG NUMBER NAME	3 PE609-36 Insightful Grey, p145 2 CW72 Stone, p186	4 EC200-09 Epidote, <i>p213</i>	N/A WL352 Mineral Springs, p238
5 LEAM33-66 Tortoise, p024	N/A WLMS77-55 Teal, p053	4 LE2115 Pueblo, p113	3 LE1150 Leno, <i>p137</i>	3 PE609-87 Meditative Black, p145 2 CW72d Stone, p185	4 EC200-12 Gneiss, <i>p213</i>	N/A WL353 Ridgecrest, p238
5 LEAM34-09 Newsprint, p022		4 LE2121 Adobe, <i>p113</i>	3 LE1151 Chamois, p137		4 EC200-15 Quartzite, p213	N/A WL354 Sweetwater, p238
5 LEAM35-87 Alloy, p025	STUDIO CONCEPTS	4 LE2203 Whitecap, p097	3 LE1154 Crentone, p137	GRASSWEAVE [TTS] SOFT NATURAL FABRIC	4 EC200-60 Pyrite, p213	N/A WL358 Sonoran, p238
5 LEAM36-03 Alabaster, p021	PG NUMBER NAME	4 LE2212 Sandle, p097	4 LE1200 Canera, p134	PG NUMBER NAME PG NUMBER NAME	3 G00 Bright White, p219	N/A WL359 Mojave, p238
5 LEAM36-06 Opaline, <i>p021</i>	4 LE4339 Tweed, p064	4 LE2215 Briarwood, <i>p097</i>	4 LE1207 Tiaki, <i>p134</i>	3 KW110 Asa, ρ166 4 EW104-12 Limestone, ρ198	3 G03 Snow, <i>p219</i>	N/A WL364 Cypress, p239
5 LEAM36-09 Haze, p021	4 LE4481 Tattersall, p068	4 LE2257 Lapis, <i>p097</i>	4 LE1300 Cire, <i>p136</i>	3 KW112 Kumo, <i>p166</i> 4 EW104-18 Sandstone, <i>p198</i>	3 G06 Natural, <i>p219</i>	N/A WL366 Ventana, p239
5 LEAM36-42 Chestnut, p021	4 LE4587 Cable, p077	4 LE2260 Cobblestone, p097	4 LE1305 Atlas, <i>p136</i>	3 KW116 Ame, p166 4 EW104-30 Greenstone, p198	3 G09 Wheat, <i>p219</i>	N/A WL374 Aspen, <i>p248</i>
5 LEAM37-03 Alabaster, p023	4 LE4642 Groove, <i>p073</i>	4 LE2303 Blanc, p110	4 LE1310 Railay, p140	3 KW118 Ishi, p166 4 EW104-32 Moonstone, p198	3 G15 Smoke, <i>p219</i>	N/A WL375 Bristlecone, p248
MAX HUMPHREY	4 LE4715 Melange, <i>p071</i>	4 LE2306 Naturel, p110	4 LE1336 Samet, p140	3 KW92 Pacific Basin, p167 4 EW104-57 Bluestone, p198	3 G36 Greige, <i>p219</i>	N/A WL376 Pine, <i>p248</i>
	4 LE4842 Havana, p066	4 LE2336 Gris, <i>p110</i>	3 LE1803 Parchment, <i>p137</i>	3 KW95 Lotus Blossom, p167 4 EW104-60 Graystone, p198	3 G60 Granite, <i>p219</i>	N/A WL378 Spruce, <i>p248</i>
PG NUMBER NAME	4 LE4918 Tatami, <i>p074</i>	4 LE2409 Root, p119	4 LE1860 Armure, <i>p136</i>	1 No. 13n Natural Prairie, p170 4 EW105-06 Buff, p202	3 G63 Charcoal, <i>p219</i>	N/A WL381 Lincoln Park, p249
 5 LEMH500-21 Gold, p033 5 LEMH500-87 Black, p033 	4 LE5051 Pima, <i>p075</i>	4 LE2439 Stem, <i>p119</i>	4 LE3209 Tawny, <i>p139</i> 4 LE3215 Ember, <i>p139</i>	1 No. 13s Shadow Prairie, p170 4 EW105-60 Denim, p202 1 No. 25r Bamboo Rustic w/Reed, p170 5 EW108-21 Bask, p208	1 P01 Pearl White, <i>p220</i> 2 P06 Chalk, <i>p221</i>	N/A WL382 Bucktown, <i>p249</i>
5 LEMH500-87 Black, p033 5 LEMH501-84 Charcoal, p037	GRASSWEAVE [WTS]	4 LE2487 Seed, p119 4 LE2503 Imperial, p116	4 LE3215 Ember, <i>p139</i>	1 No. 25r Bamboo Rustic w/Reed, ρ170 5 EW108-21 Bask, ρ208 1 No. 31 Taki Caramel, ρ171 5 EW108-60 Shade, ρ208	2 P06 Chalk, <i>p221</i> 2 P07 Alabaster, <i>p221</i>	N/A WL383 Edgewater, p249 N/A WL403-65 Wasatch Peak, p236
5 LEMH502-06 Natural, p034	PG NUMBER NAME	4 LE2515 Solana, p116	PAPYRUSWEAVE [WTS]	1 No. 31r Taki Rustic, p171 4 EW109-06 Cotton, p205	2 P18 Sandy, <i>p216</i>	N/A WL405 Jordanelle, p236
5 LEMH502-57 Denim, p034	4 LE1003 Shantung, p086	4 LE2521 Delmar, p116	PG NUMBER NAME	2 No. 90 Kanto Basin, <i>p169</i> 4 EW109-12 Burlap, <i>p205</i>	2 P62 White, <i>p216</i>	N/A WL403 Soldanelle, <i>p230</i> N/A WL406 Rockport, <i>p236</i>
5 LEMH503-15 Heathered Gray, <i>p039</i>	4 LE1006 Cambric, <i>p082</i>	4 LE2536 Clearwater, p116	2 PE600-03 Pure White, p149	2 No. 91d Dusk Linen, p164 4 EW109-15 Canvas, p205	2 P63 Birch, <i>p216</i>	N/A WL407 Elkhorn, <i>p236</i>
5 LEMH503-57 Heathered Blue. p039	4 LE1015 Cambresine, p082	4 LE2630 Lawn, p090	2 PE600-06 Sacred Desert, p149	2 No. 91m Morning Linen, p164 4 EW109-21 Cloth, p205	2 PFSH01 Soft White, p214	N/A WL408 Deer Valley, p236
5 LEMH504-18 Faded Khaki, p038	4 LE1020 Awan, p095	4 LE2645 Brownstone, p090	2 PE600-09 Serene Sand, p149	2 No. 91w Winter Linen, p164 4 EW109-54 Knapsack, p205	2 PFSH02 Linen, p214	N/A WL409-12 Oat, p242
5 LEMH501-57 Indigo, p038	4 LE1024 Hutan, p095	4 LE2657 Lagoon, <i>p090</i>	2 PE600-30 Wise Sage, p149	2 No. 92 Mu Basin, <i>p169</i> 3 EW141a Andari, <i>p203</i>	2 PFSH03 Khaki, <i>p214</i>	N/A WL409-15 Chaff, p242
3.7,	4 LE1030 Vatulele, p095	4 LE2660 Greylake, p090	2 PE600-36 Placid Grey, p149	2 No. 93 Yangtze Basin, <i>p169</i> 3 EW141t Tijura, <i>p203</i>	2 PFSH06 Asher, p214	N/A WL409-21 Hay, <i>p242</i>
J. RANDALL POWERS	4 LE1032 Namale, p095	4 LE2712 Chords, p106	2 PE600-60 Steady Graphite, p149	2 No. 95 Saru Basin, p169 3 EW144b Balem, p206	1 Q01 Mushroom Sand, p220	N/A WL410-06 Snowdrift, p243
PG NUMBER NAME	4 LE1050 Sendal, p082	4 LE2739 Keys, p106	2 PE601-06 Soothing White, p150	3 EW144n Natal, p206	2 Q09 Tan, p216	N/A WL410-12 Icecap, p243
5 LEJP20-03 White, p047	4 LE1051 Tulle, p086	4 LE2781 Notes, p106	2 PE601-30 Gentle Green, p150	PAPYRUSWEAVE [TTS] 3 EW1440 Ounda, p206	2 Q12 Pebblestone, <i>p221</i>	N/A WL410-21 Sundown, p243
5 LEJP20-18 Taupe, p047	4 LE1053 Silesia, p082	4 LE2912 Beat, p106	2 PE601-36 Soft Grey, p150	PG NUMBER NAME 3 EW144r Recliffe, p206	2 Q16 Tobacco, p221	N/A WL410-81 Starlight, p243
5 LEJP20-33 Slate, p047	4 LE1054 Borato, p082	4 LE2960 Pulse, p106	3 PE602-03 Divine White, p153	1 PW10b Antique Silk, p180 4 EW145m Marceio, p207	1 Q17 Sand Dollar, <i>p220</i>	N/A WL412-03 Pearlescent, p250
5 LEJP20-72 Brick, p047	4 LE1055 Sindon, p082	4 LE3303 Spirit, <i>p109</i>	3 PE602-09 Blended Raffia, p153	1 PW10p Porcelain Silk, p180 4 EW145s Sao' Luis, p207	2 Q36 Light Grey, p216	N/A WL412-36 Sterling, p250
5 LEJP21-18 Taupe, p043	4 LE1056 Camaca, p089	4 LE3309 Mystique, p109	3 PE602-42 Infused Bark, p153	1 PW10w Pearl Silk, p180 4 EW147 Lagoa, p203	2 Q39 Pebble, <i>p216</i>	N/A WL413-03 Clouded, p251
5 LEJP21-33 Slate, p043	4 LE1057 Seychelles, p089	4 LE3312 Charisma, p109	3 PE602-51 Healing Agate, p153	1 PW50 Snow Lantern, p175 4 EW148-06 Loam, p201	2 Q57 Wheat, p216	N/A WL413-84 Eclipse, p251
5 LEJP21-72 Brick, p043	4 LE1062 Challis, p082	4 LE3315 Karma, p109	3 PE602-60 Diverse Grey, p153	1 PW52 Stepping Stone, p175 4 EW148-12 Earthen, p201	2 Q58 Mushroom, <i>p216</i>	N/A WL414-03 Cape, p229
5 LEJP22-12 Moss on Linen, p048	4 LE1064 Madras, <i>p114</i>	4 LE3387 Chakra, p109	3 PE602-63 Noble Slate, p153	2 PW89a Annapurna, p181 4 EW148-39 Root, p201	2 Q87 Black, p216	N/A WL414-12 Landing, p229
5 LEJP22-78 Linen on Moss, p048	4 LE1084 Zephyr, p082	4 LE4003 Arpeggio, <i>p098</i>	2 PE603-03 Calm White, p158	2 PW89e Everest, p181 4 EW148-51 Bloom, p201	3 SW5012 Beech, p223	N/A WL414-36 Pier, p229
5 LEJP23-06 Cream, p044	4 LE1087 Georgette, <i>p082</i>	4 LE4006 Tremolo, <i>p098</i>	2 PE603-03w Calm White, p159	2 PW89L Lhotse, p181 4 EW148-57 Petal, p201	3 SW5046 Morrell, <i>p223</i>	N/A WL415-03 Sail, p230
5 LEJP23-36 Mist, p044	4 LE1100 Cassimere, <i>p117</i>	4 LE4021 Bridge, p098	2 PE603-06 Mindful Ivory, <i>p158</i>	2 PW94g lbis, p180 4 EW148-84 Peat, p201	3 SW5060 Matsutake, <i>p223</i>	N/A WL415-36 Mooring, <i>p230</i>
N/A WLJP24-18 Taupe, p043	4 LE1107 Utara, p085	4 LE4045 Staccato, p098	2 PE603-06w Mindful Ivory, <i>p159</i>	2 PW94w Cotton, p180 4 EW149-03 Glint, p197	3 SW5062 Bolete, <i>p223</i>	N/A WL417-15 Sea Foam, <i>p233</i>
N/A WLJP24-33 Slate, p043	4 LE1109 Selatan, p085	4 LE4060 Fusion, p098	2 PE603-09 Creative Sand, p158	1 PW101c Cattail, p178 4 EW149-09 Glow, p197	3 SW5066 Sarcodon, <i>p223</i>	N/A WL417-33 Sea Break, <i>p233</i>
N/A WLJP24-72 Brick, p043	4 LE1124 Togo, <i>p085</i>	4 LE4087 Legato, p098	2 PE603-09w Creative Sand, p159	1 PW101s Sumac, p178 4 EW149-12 Luminous, p197	3 SW5089 Enoki, <i>p223</i>	N/A WL417-45 Beach, <i>p233</i>
N/A WLJP25-78 Linen on Moss, p48	4 LE1130 Palm, <i>p120</i>	4 LE4106 Cane, <i>p105</i>	2 PE603-15 Kind Grey, <i>p158</i>	1 PW101t Thistle, p178 4 EW149-30 Echo, p197	3 SW5091 Parasol, <i>p223</i>	N/A WL417-60 Haze, <i>p233</i>
MICHAEL S. SMITH	4 LE1160 Sapi, p085	4 LE4136 Willow, <i>p105</i>	2 PE603-15w Kind Grey, <i>p159</i>	1 PW153 Rake Sand, ρ175 4 EW149-36 Illusion, ρ197 1 PW154 Rock Garden, ρ175 4 EW149-79 Phantom ρ197	3 SW5092 Porcini, <i>p223</i>	N/A WL418-06 Shell, <i>p232</i>
	4 LE1169 Moorea, <i>p120</i>	4 LE4187 Rattan, <i>p105</i>	2 PE603-21 Blissful Bark, <i>p158</i>		2 U03 White, p215	N/A WL418-15 Pebble, <i>p232</i>
PG NUMBER NAME	4 LE1187 Rinca, p085	GRASSWEAVE [WTS] ESSENCE	 2 PE603-21w Blissful Bark, p159 2 PE603-30 Mellow Green, p158 	1 PW156 Stone Temple, p175 4 EW150-03 Salt, p194	2 U06 Ivory, p215	N/A WL418-33 Sea Mist, <i>p232</i>
3 CWMS80 Matsu, <i>p058</i> 3 CWMS81 Hinoki, <i>p058</i>	 4 LE1218 Cremello, p101 4 LE1239 Dapple, p101 	PG NUMBER NAME	 2 PE603-30 Mellow Green, p158 2 PE603-30w Mellow Green, p159 	2 PW157-06 Ecru, p176 4 EW150-06 Dune, p194 2 PW157-09 Buff, p176 4 EW150-09 Sandwash, p194	2 U12 Taupe, <i>p215</i> 2 U18 Khaki, <i>p215</i>	N/A WL418-42 Tortoise, p232 N/A WL419-21 Badlands, p240
3 CWMS82 Tochi, <i>p058</i>	4 LE1242 Arabian, p101	4 LE1012 Farandine, <i>p128</i>	2 PE603-36 Sulky Grey, <i>p158</i>	2 PW157-33 Sky, p176 4 EW150-12 Plateau, p194	2 U27 Shell, p215	N/A WL419-33 Bighorn, <i>p240</i>
5 LEMS70-12 Ivory, p057	4 LE1255 Sorrel, p101	4 LE1039 Lustring, <i>p127</i>	2 PE603-36w Sulky Grey, <i>p159</i>	2 PW157-36 Heathered, p176 4 EW150-57 Oasis, p194	2 U36 Dove Grey, p215	N/A WL419-33 Bigflofff, <i>p240</i> N/A WL420-21 Nantucket, <i>p231</i>
5 LEMS70-51 Limestone, <i>p057</i>	4 LE1257 Halus, p101	4 LE3003 Cloud, p124	2 PE603-60 Tranquil Grey, p158	2 PW157-66 Bruine, p176 4 EW150-72 Sundown, p194	2 U60 Thunder, <i>p215</i>	N/A WL420-42 Rockport, <i>p231</i>
5 LEMS70-55 Malachite, <i>p057</i>	4 LE1284 Bishan, <i>p114</i>	4 LE3006 Shell, p124	2 PE603-60w Tranquil Grey, <i>p159</i>	3 PW158-03 Blanched, p179 3 EW151-03 Amaryllis, p192	2 U66 Coffee, p215	N/A WL420-45 San Juan, <i>p231</i>
5 LEMS71-06 Ivory, <i>p054</i>	4 LE1292 Pasir, p114	4 LE3009 Citrine, <i>p128</i>	2 PE603-63 Warm Slate, <i>p158</i>	3 PW158-09 Fawn, p179 3 EW151-06 Lily, p192	2 U87 Lava, p215	N/A WL420-51 Catalina, <i>p231</i>
5 LEMS71-09 Limestone, <i>p054</i>	4 LE1301 Barege, <i>p114</i>	4 LE3012 Sand, <i>p124</i>	2 PE603-63w Warm Slate, p159	3 PW158-36 Dusty, p179 3 EW151-09 Foxtail, p192	1 V01 Pale Grey, <i>p220</i>	N/A WL422-09 Walkway, <i>p245</i>
5 LEMS71-54 Malachite, p054	4 LE1303 Tamin, <i>p086</i>	4 LE3015 Muslin, <i>127</i>	2 PE604-03 Inspired White, <i>p154</i>	3 PW158-66 Cocoa, p179 3 EW151-15 Silverdust, p193	1 V02 Ninja Grey, <i>p220</i>	N/A WL422-15 Boulevard, <i>p245</i>
5 LEMS71-57 Lapis, p054	4 LE1360 Zanella, p086	4 LE3018 Sterling, p127	2 PE604-06 Restful Ivory, p154	3 EW151-27 Millet, p193	2 V07 Pewter, p221	N/A WL422-60 Skyway, p245
5 LEMS71-72 Ruby, p054	4 LE1403 Aura, p093	4 LE3027 Cork, p124	2 PE604-09 Relaxed Sand, p154	COLOURWEAVE [TTS] 3 EW151-36 Thistle, p193	2 V10 Ebony, <i>p221</i>	N/A WL422-84 Rooftop, p245
5 LEMS76-30 Linden, p053	4 LE1421 Calcite, p093	4 LE3030 Fescue, p129	2 PE604-30 Peaceful Green, p154	PG NUMBER NAME 3 EW151-39 Seaholly, p193	2 V39 Graphite, <i>p216</i>	N/A WL423-03 White Gold, p247
5 LEMS76-54 Sage, p053	4 LE1423 Nautilus, p093	4 LE3036 Ash, p127	2 PE604-36 Contented Grey, p154	2 CW09 Sand Dollar, p186 3 EW151-45 Allspice, p193		N/A WL423-09 Gilded, p247
5 LEMS76-55 Teal, p053	4 LE1506 Sand, p121	4 LE3039 Fog, <i>p127</i>	2 PE604-60 Vibrant Grey, p154	2 CW09d Sand Dollar, p185 3 EW151-87 Hollyhock, p193	NATURAL WALLCOVERING	N/A WL423-18 Copper, p247
N/A WLMS72-27 Sandstone, p061	4 LE1512 Dune, <i>p121</i>	4 LE3042 Wilderness, p128	2 PE605-03 Cozy White, p157	2 CW29 Quartz, p186 5 EW256 Praca, p209	PG NUMBER NAME	N/A WL423-39 Bronze, <i>p247</i>
N/A WLMS72-51 Limestone, p061	4 LE1530 Sage, <i>p121</i>	4 LE3051 Sunray, <i>p130</i>	2 PE605-09 Quiet Beige, p157	2 CW29d Quartz, p185 5 EW257 Angulo, p209	N/A WL302 Dupont, p246	N/A WL424-03 White Sands, p226
N/A WLMS72-57 Azul, p061	4 LE1606 Natural, <i>p102</i>	4 LE3054 Sprig, <i>p129</i>	2 PE605-30 Easy Green, p157	2 CW36 Park Avenue, p186 5 EW258 Moldar, p209	N/A WL303 Trinity, p246	N/A WL424-06 Coral Sands, p226
N/A WLMS73-06 Sandstone, p057	4 LE1609 Wheat, p102	4 LE3057 Denim, p129	2 PE605-36 Passive Grey, p157	2 CW36d Park Avenue, p185 5 EW259 Contorno, p209	N/A WL304 Georgetown, p246	N/A WL424-12 Desert Sands, p226
N/A WLMS73-32 Celadon, p057	4 LE1618 Flax, <i>p102</i>	4 LE3066 Pinecone, <i>p130</i>	2 PE605-60 Cool Grey, p157	1 CW45 Bolivian Maple, p186	N/A WL305 Bethesda, p246	N/A WL425-18 Bandon, <i>p235</i>
N/A WLMS74-12 Mist, p058	4 LE1639 Dust, <i>p102</i>	4 LE3072 Terra, <i>p130</i>	3 PE606-03 Heavenly White, p148	1 CW46 Peruvian Walnut, p186 PERFORMANCE FABRIC	N/A WL310 Rainier, p237	N/A WL425-32 Seaside, <i>p235</i>
N/A WLMS74-18 Stone, p058	4 LE1660 Thunder, <i>p102</i>	4 LE3078 Meadow, <i>p130</i>	3 PE606-06 Thoughtful Ivory, p148	1 CW47 Brazilian Teak, p186 PG NUMBER NAME	N/A WL311 Queen Anne, p237	N/A WL425-36 Newport, p235
N/A WLMS74-30 Verde, <i>p058</i>	4 LE1703 Wrafton, <i>p117</i>	4 LE3087 Onyx, <i>p130</i>	3 PE606-09 Conscious Beige, <i>p148</i>	1 CW48 Chilean Cherry, p186 3 EC100-03 Agate, p213	N/A WL313 Alki, <i>p237</i>	
N/A WLMS74-51 Amber, p058	4 LE1805 Buckskin, <i>p117</i>	4 LE3118 Brush, <i>124</i>	3 PE606-36 Poised Grey, p148	1 CW49 Minkwood, p189 3 EC100-06 Calcite, p213	N/A WL314 Madrona, <i>p237</i>	
N/A WLMS74-57 Red/Blue, p058	4 LE1903 Champagne, p112	4 LE3130 Bisque, <i>p128</i>	3 PE606-60 Dignified Grey, <i>p148</i>	1 CW50 Brickwood, p189 3 EC100-09 Epidote, p213	N/A WL315 Pinehurst, p237	
N/A WLMS75-42 Bronze, p054	4 LE1906 Blonde, <i>p112</i>	4 LE3139 Lark, <i>p128</i>	3 PE607-09 Imbued Sand, <i>p148</i>	1 CW51 Bark, p189 3 EC100-12 Gneiss, p213	N/A WL316-84 Sandpoint, p237	

TRADE SHOWROOMS

A PERSONALIZED BOUTIQUE EXPERIENCE

For a complete showroom listing visit hartmannforbes.com/showrooms or contact Customer Relations at 888.582.8780







PO Box 1149 | Tualatin, OR 97062 | hartmannforbes.com | t 503.692.9313 | 888.582.8780 | f 503.692.9315

©Copyright 2022 Hartmann&Forbes® Inc. All rights reserved. All design information, samples, photographs, text, graphics, layout, weave and shade names and other materials included in this book are protected as the proprietary intellectual property of Hartmann&Forbes, Inc. Reproduction, adaptation or duplication, in whole or in part, is prohibited except by express written permission of Hartmann&Forbes, Inc.



BOSTON

NEW YORK

WASHINGTON DC

HOLLYWOOD, FL

ATLANTA

DETROIT

CLEVELAND

CHICAGO

ARLINGTON HEIGHTS

MINNEAPOLIS

DENVER

ST. LOUIS

KANSAS CITY

DALLAS

HOUSTON

SCOTTSDALE

SEATTLE

SAN FRANCISCO

LOS ANGELES

LAGUNA NIGUEL

CALGARY, AB

VANCOUVER, BC

TORONTO, ON